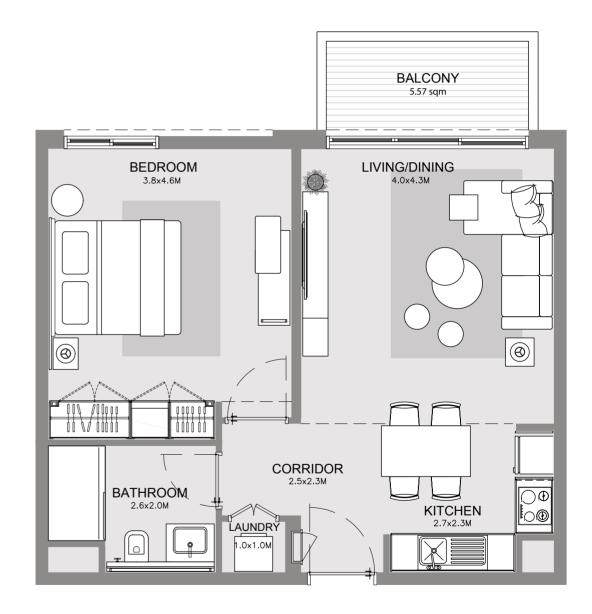


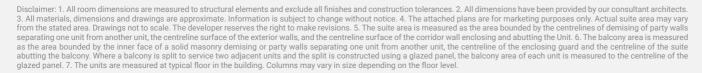
SUITE AREA 55.7 sqm

BALCONY AREA 5.57 sqm

TOTAL AREA 61.27 sqm













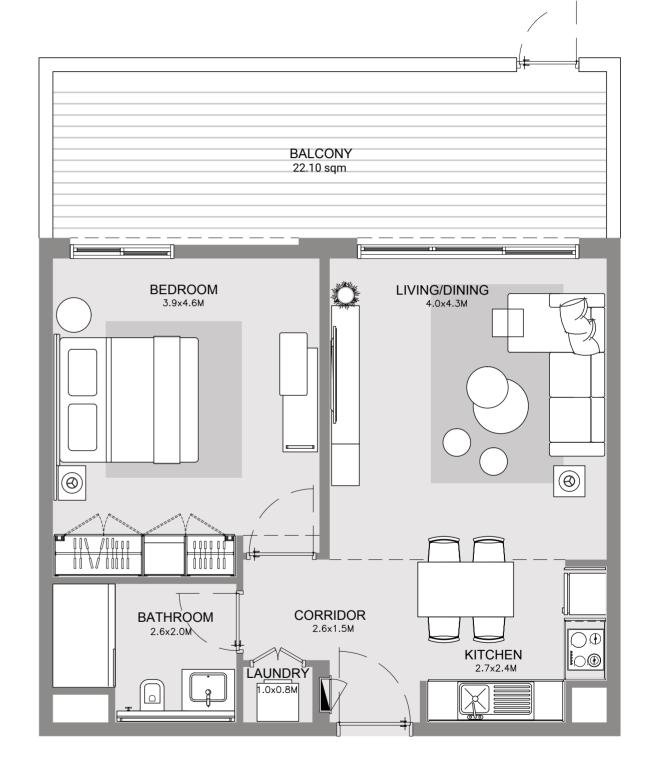
## **ONE BEDROOM**TYPE 01P

SUITE AREA 55.90 sqm

BALCONY AREA 22.10 sqm

TOTAL AREA 78.00 sqm













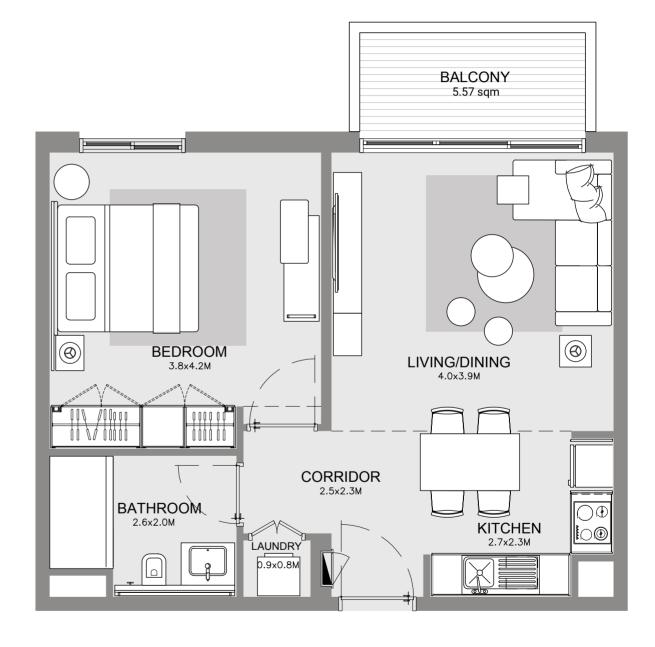
SUITE AREA 52.73 sqm

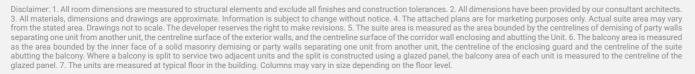
BALCONY AREA 5.57 sqm

TOTAL AREA 58.3 sqm















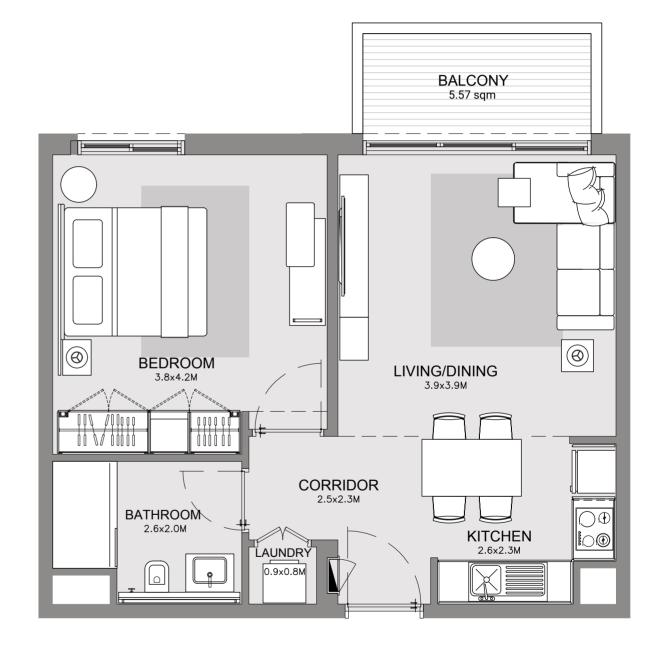
# ONE BEDROOM TYPE 02A

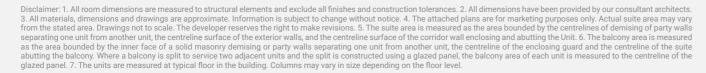
SUITE AREA 51.91 sqm

BALCONY AREA 5.57 sqm

TOTAL AREA 57.48 sqm













# **ONE BEDROOM**TYPE 02AP

SUITE AREA

51.95 sqm

**BALCONY AREA** 

25.09 sqm

**TOTAL AREA** 

77.04 sqm



**BALCONY** 25.09 sqm (0) (O) **BEDROOM** LIVING/DINING 3.8x4.2M 3.9x3.9M **CORRIDOR** 2.5x2.3M **BATHROOM** 2.6x2.0M **KITCHEN** 2.6x2.3M LAUNDRY 0.9x0.8M











### ONE BEDROOM TYPE 02BP

SUITE AREA

51.9 sqm

**BALCONY AREA** 


9.79 sqm

**TOTAL AREA** 

61.96 sqm



**BALCONY** 9.79 sqm (B) **(B) BEDROOM** LIVING/DINING 3.8x4.2M 3.9x3.9M **CORRIDOR** 2.5x2.3M **BATHROOM**  $\bigcirc \oplus$ 2.6x2.0M **KITCHEN** 2.6x2.3M LAUNDRY 0.9x0.8M









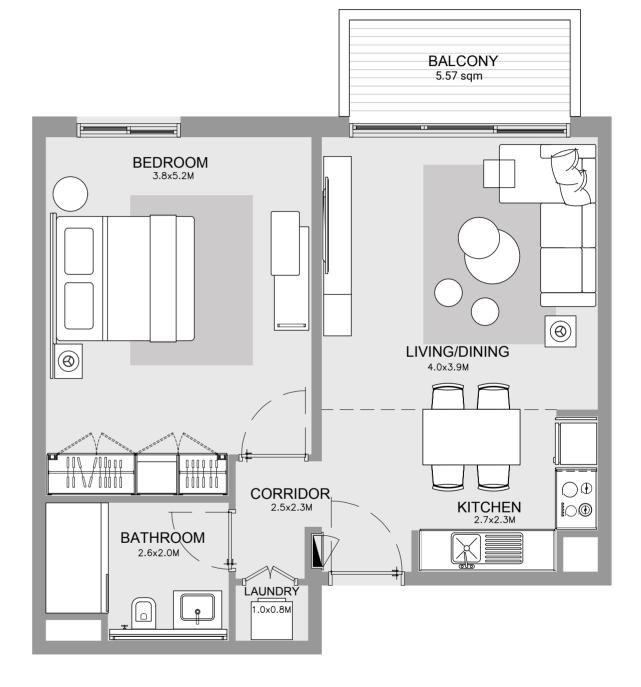
SUITE AREA 56.88 sqm

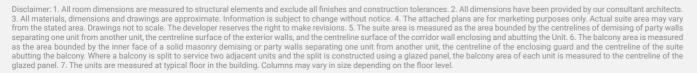
BALCONY AREA 5.57 sqm

**TOTAL AREA** 

62.45 sqm













## ONE BEDROOM TYPE 03P

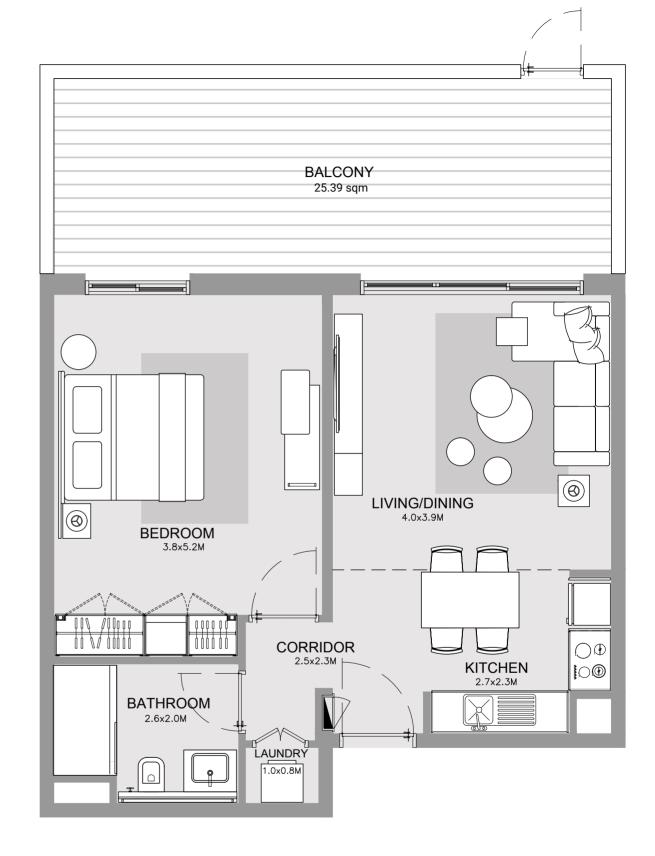
SUITE AREA 56.70 sqm

BALCONY AREA 25.39 sqm

TOTAL AREA

82.09 sqm













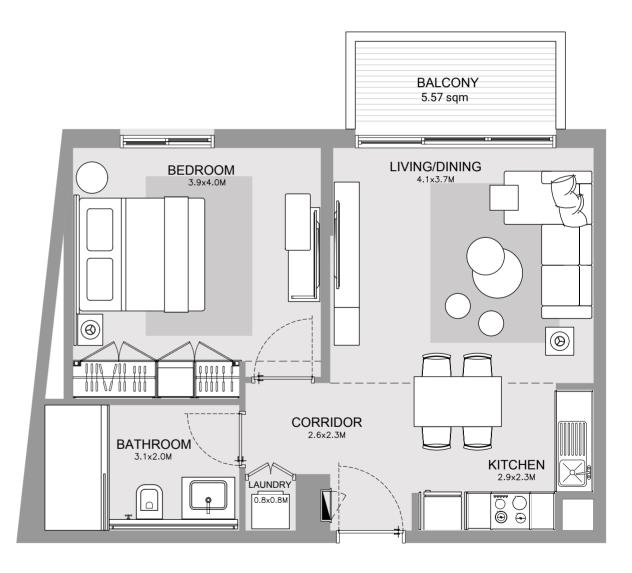
SUITE AREA 54.47 sqm

BALCONY AREA 5.57 sqm

TOTAL AREA

60.04 sqm













#### ONE BEDROOM TYPE 04P

SUITE AREA

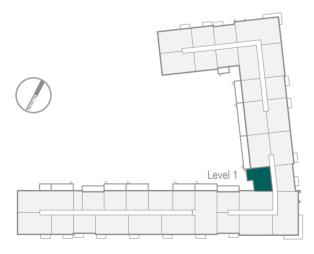
54.44 sqm

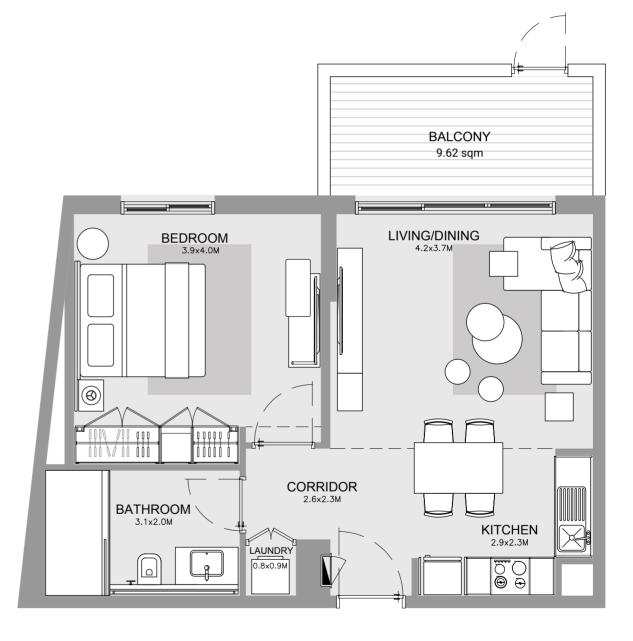
**BALCONY AREA** 

9.62 sqm

TOTAL AREA

64.06 sqm













SUITE AREA

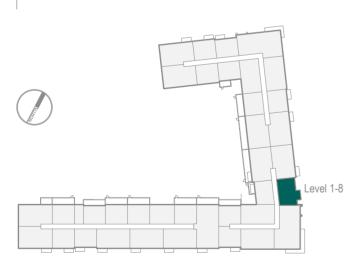
61.32 sqm

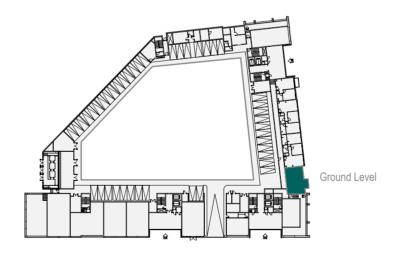
**BALCONY AREA** 

5.65 sqm

**TOTAL AREA** 

66.97 sqm





BALCONY 5.65 sqm

**@**O

 $\oplus$ 

LIVING/DINING

6.0x3.7M

KITCHEN 3.8×2.3M

(B)

Displayed Floor PlanMirrored Floor Plan

Disclaimer: 1. All room dimensions are measured to structural elements and exclude all finishes and construction tolerances. 2. All dimensions have been provided by our consultant architects. 3. All materials, dimensions and drawings are approximate. Information is subject to change without notice. 4. The attached plans are for marketing purposes only. Actual suite area may vary from the stated area. Drawings not to scale. The developer reserves the right to make revisions. 5. The suite area is measured as the area bounded by the centreline surface of the exterior walls, and the centreline surface of the corridor wall enclosing and abutting the Unit. 6. The balcony area is measured as the area bounded by the inner face of a solid masonry demising or party walls separating one unit from another unit, the centreline of the enclosing guard and the centreline of the suite abutting the balcony. Where a balcony is split to service two adjacent units and the split is constructed using a glazed panel, the balcony area of each unit is measured to the centreline of the glazed panel. 7. The units are measured at typical floor in the building. Columns may vary in size depending on the floor level.



LAUNDRY

**CORRIDOR** 

2.5x2.3M

**BATHROOM** 

\_0 0 0 0 0 0

BEDROOM 3.9x4.0M (3)



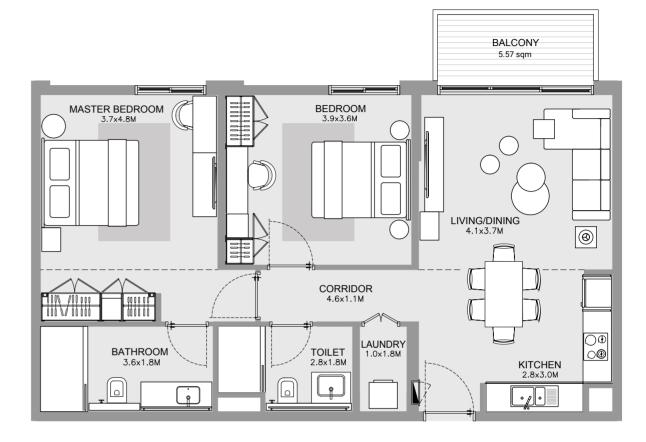


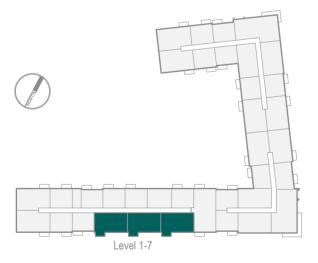
## TWO BEDROOM TYPE 01

SUITE AREA 84.04 sqm

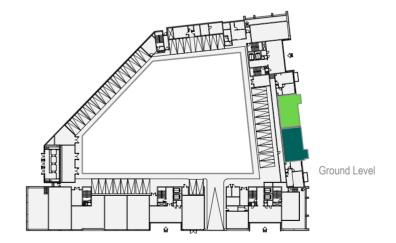
BALCONY AREA 5.57 sqm

TOTAL AREA 89.61 sqm









Disclaimer: 1. All room dimensions are measured to structural elements and exclude all finishes and construction tolerances. 2. All dimensions have been provided by our consultant architects. 3. All materials, dimensions and drawings are approximate. Information is subject to change without notice. 4. The attached plans are for marketing purposes only. Actual suite area may vary from the stated area. Drawings not to scale. The developer reserves the right to make revisions. 5. The suite area is measured as the area bounded by the centrelines of demising of party walls separating one unit from another unit, the centreline surface of the exterior walls, and the centreline surface of the corridor wall enclosing and abutting the Unit. 6. The balcony area is measured as the area bounded by the inner face of a solid masonry demising or party walls separating one unit from another unit, the centreline of the enclosing guard and the centreline of the suite abutting the balcony. Where a balcony is split to service two adjacent units and the split is constructed using a glazed panel, the balcony area of each unit is measured to the centreline of the glazed panel. 7. The units are measured at typical floor in the building. Columns may vary in size depending on the floor level.







## TWO BEDROOM TYPE 01A

**SUITE AREA** 

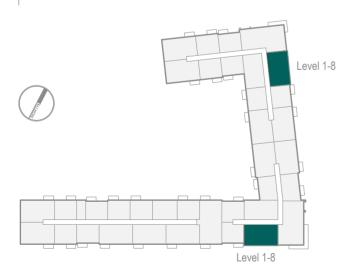
87.69 sqm

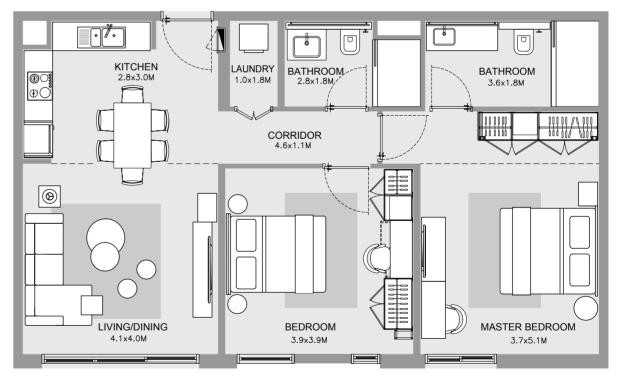
**BALCONY AREA** 

N/A sqm

**TOTAL AREA** 

87.69 sqm





Displayed Floor PlanMirrored Floor Plan

Disclaimer: 1. All room dimensions are measured to structural elements and exclude all finishes and construction tolerances. 2. All dimensions have been provided by our consultant architects. 3. All materials, dimensions and drawings are approximate. Information is subject to change without notice. 4. The attached plans are for marketing purposes only. Actual suite area may vary from the stated area. Drawings not to scale. The developer reserves the right to make revisions. 5. The suite area is measured as the area bounded by the centreline surface of the exterior walls, and the centreline surface of the corridor wall enclosing and abutting the Unit. 6. The balcony area is measured as the area bounded by the inner face of a solid masonry demising or party walls separating one unit from another unit, the centreline of the enclosing guard and the centreline of the suite abutting the balcony. Where a balcony is split to service two adjacent units and the split is constructed using a glazed panel, the balcony area of each unit is measured to the centreline of the glazed panel. 7. The units are measured at typical floor in the building. Columns may vary in size depending on the floor level.







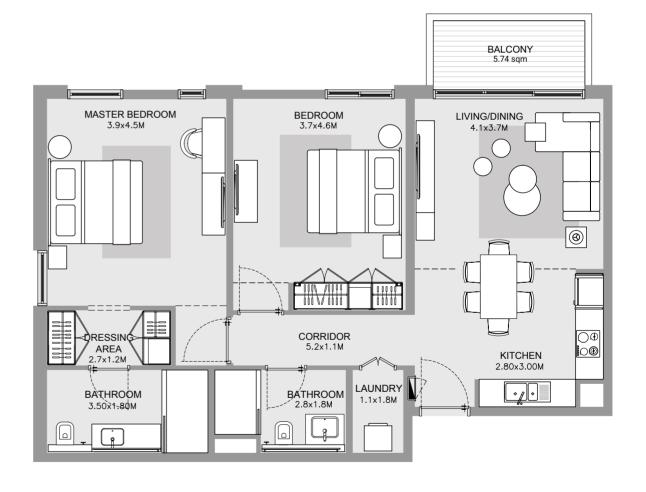
## TWO BEDROOM TYPE 02


SUITE AREA 92.37 sqm

BALCONY AREA 5.74 sqm

TOTAL AREA 98.11 sqm













## TWO BEDROOM TYPE 02P

SUITE AREA 92.38 sqm

BALCONY AREA 11.56 sqm

TOTAL AREA

103.94 sqm



BALCONY 11.56 sqm LIVING/DINING MASTER BEDROOM BEDROOM 3.7x4.6M 3.9x4.5M (0) DRESSING AREA CORRIDOR  $\bigcirc$  $\oplus$ 5.2x1.1M **O KITCHEN** 2.8x3.0M LAUNDRY BATHROOM BATHROOM 1.1x1.8M *--2*.́8x1.8M 3.5x1.8M









## TWO BEDROOM TYPE 03

SUITE AREA

91.90 sqm

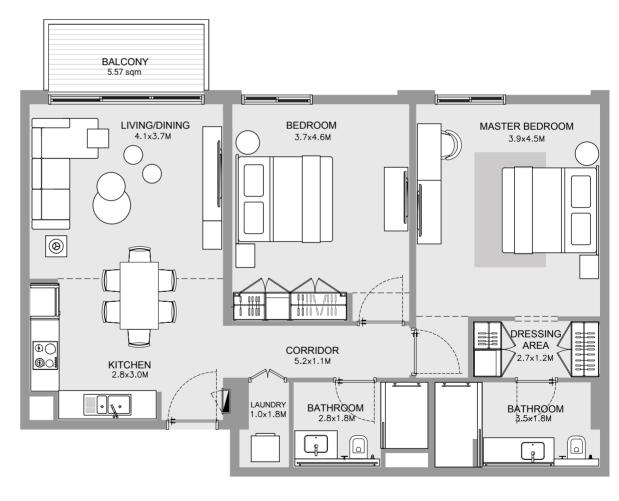
**BALCONY AREA** 

5.57 sqm

TOTAL AREA

97.47 sqm





Displayed Floor PlanMirrored Floor Plan

Disclaimer: 1. All room dimensions are measured to structural elements and exclude all finishes and construction tolerances. 2. All dimensions have been provided by our consultant architects. 3. All materials, dimensions and drawings are approximate. Information is subject to change without notice. 4. The attached plans are for marketing purposes only. Actual suite area may vary from the stated area. Drawings not to scale. The developer reserves the right to make revisions. 5. The suite area is measured as the area bounded by the centreline surface of the exterior walls, and the centreline surface of the corridor wall enclosing and abutting the Unit. 6. The balcony area is measured as the area bounded by the inner face of a solid masonry demising or party walls separating one unit from another unit, the centreline of the enclosing guard and the centreline of the suite abutting the balcony. Where a balcony is split to service two adjacent units and the split is constructed using a glazed panel, the balcony area of each unit is measured to the centreline of the glazed panel. 7. The units are measured at typical floor in the building. Columns may vary in size depending on the floor level.







# TWO BEDROOM TYPE 03P

**SUITE AREA** 

91.84 sqm

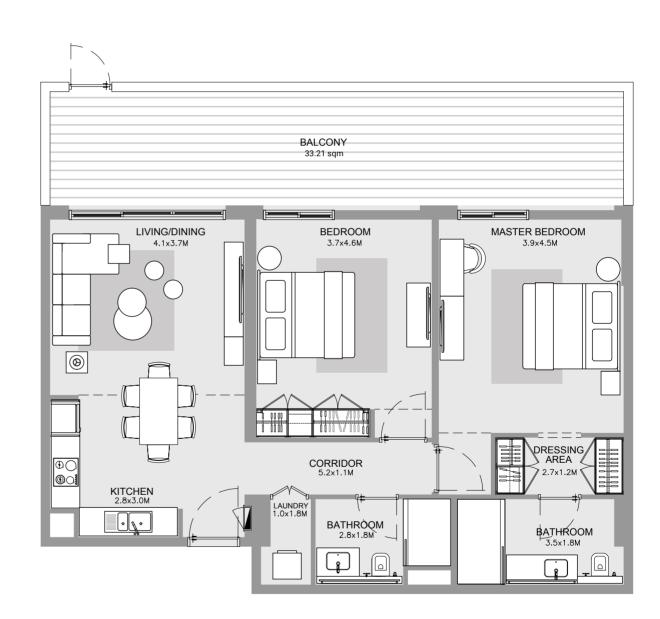
**BALCONY AREA** 

33.21 sqm

**TOTAL AREA** 

125.05 sqm













## THREE BEDROOM TYPE 01A

**SUITE AREA** 

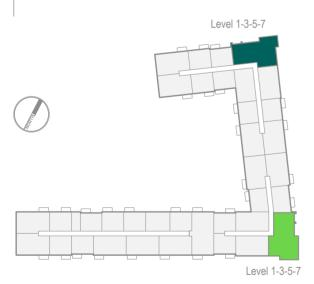
135.44 sqm

**BALCONY AREA** 

19.10 sqm

TOTAL AREA

154.54 sqm



BALCONY MASTER BEDROOM LIVING/DINING 5.2×6.7M 0 LAUNDRY 0.90x0.70M CORRIDOR 6.9x1.1M MAID'S ROOM BATHROON 2.8x1.8M TÖLET BATHROOM 2.0×1.9.M @:(· TOILET 1.1x1.9M KITCHEN 3.9×2.6M LOBBY 

Displayed Floor PlanMirrored Floor Plan

Disclaimer: 1. All room dimensions are measured to structural elements and exclude all finishes and construction tolerances. 2. All dimensions have been provided by our consultant architects. 3. All materials, dimensions and drawings are approximate. Information is subject to change without notice. 4. The attached plans are for marketing purposes only. Actual suite area may vary from the stated area. Drawings not to scale. The developer reserves the right to make revisions. 5. The suite area is measured as the area bounded by the centreline surface of the exterior walls, and the centreline surface of the corridor wall enclosing and abutting the Unit. 6. The balcony area is measured as the area bounded by the inner face of a solid masonry demising or party walls separating one unit from another unit, the centreline of the enclosing guard and the centreline of the suite abutting the balcony. Where a balcony is split to service two adjacent units and the split is constructed using a glazed panel, the balcony area of each unit is measured to the centreline of the glazed panel. 7. The units are measured at typical floor in the building. Columns may vary in size depending on the floor level.







## THREE BEDROOM TYPE 01B

SUITE AREA

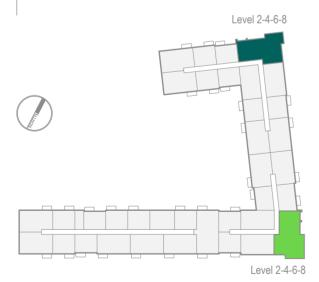
135.66sqm

**BALCONY AREA** 

21.46 sqm

**TOTAL AREA** 

157.12 sqm



BALCONY 21.46 Sqm MASTER BEDROOM 3.6x4.2M BEDROOM 3.3x4.2M 0 10 11 11 11 11 LAUNDRY 0.90x0.70M CORRIDOR 6.9x1.1M MAID'S ROOM. BATHROOM P TOILET. 1.6x1.9M (O:1-1 BATHROOM 2.8×1.8M TOILET LOBBY 2.9x2.6M

Displayed Floor PlanMirrored Floor Plan

Disclaimer: 1. All room dimensions are measured to structural elements and exclude all finishes and construction tolerances. 2. All dimensions have been provided by our consultant architects. 3. All materials, dimensions and drawings are approximate. Information is subject to change without notice. 4. The attached plans are for marketing purposes only. Actual suite area may vary from the stated area. Drawings not to scale. The developer reserves the right to make revisions. 5. The suite area is measured as the area bounded by the centreline surface of the exterior walls, and the centreline surface of the corridor wall enclosing and abutting the Unit. 6. The balcony area is measured as the area bounded by the inner face of a solid masonry demising or party walls separating one unit from another unit, the centreline of the enclosing guard and the centreline of the suite abutting the balcony. Where a balcony is split to service two adjacent units and the split is constructed using a glazed panel, the balcony area of each unit is measured to the centreline of the glazed panel. 7. The units are measured at typical floor in the building. Columns may vary in size depending on the floor level.





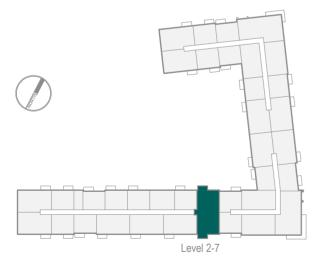


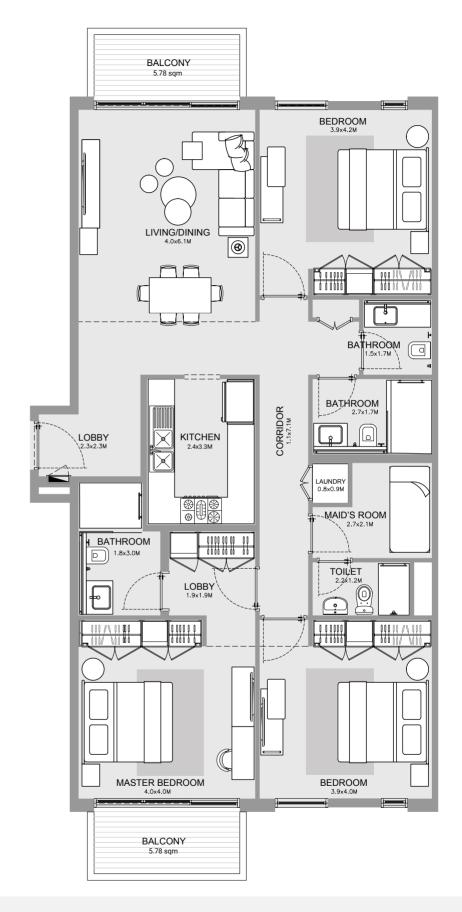
## THREE BEDROOM TYPE 02

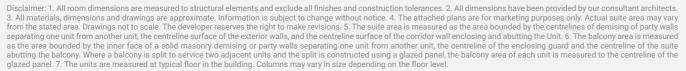
SUITE AREA 130.64 sqm

BALCONY AREA 11.56 sqm

TOTAL AREA 142.2 sqm













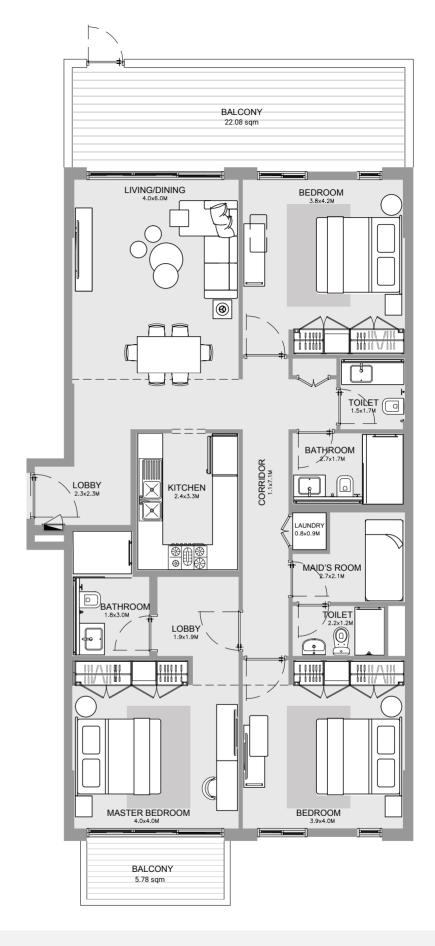
## THREE BEDROOM TYPE 02P

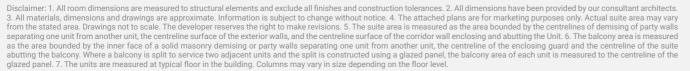
SUITE AREA 130.70 sqm

BALCONY AREA 27.86 sqm

TOTAL AREA 158.56 sqm













# THREE BEDROOM TYPE 03

**SUITE AREA** 

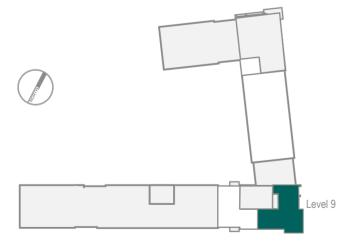
182.95 sqm

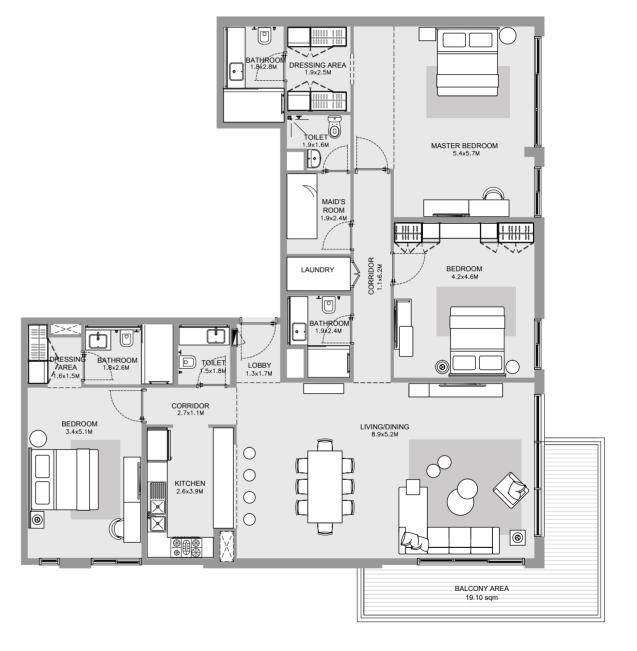
**BALCONY AREA** 

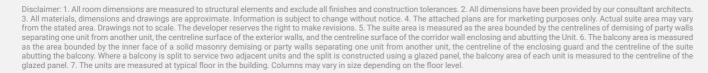
19.10 sqm

TOTAL AREA

202.05 sqm













## THREE BEDROOM TYPE 04

SUITE AREA

169.50 sqm

**BALCONY AREA** 

11.22 sqm

**TOTAL AREA** 

180.72 sqm



